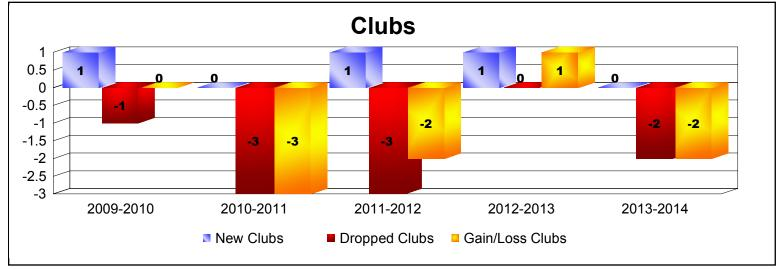
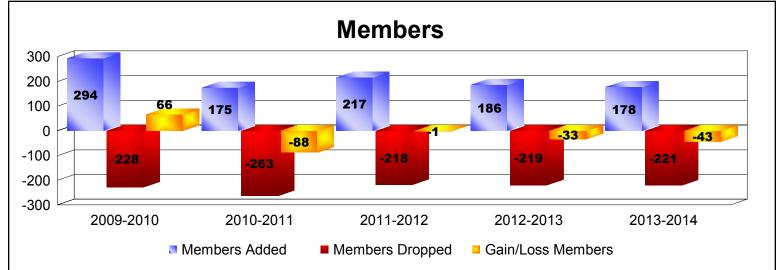
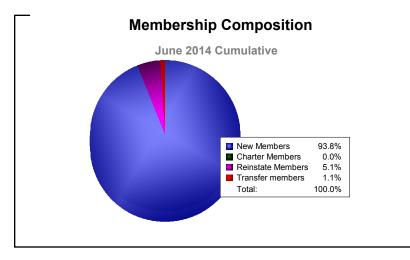
District LC 12

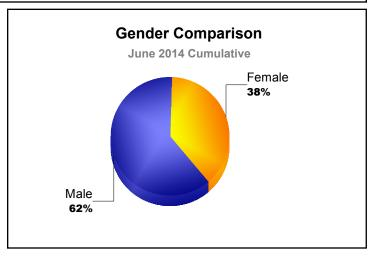
As of June 2014 Cumulative

Year	New Clubs	Dropped Clubs	Gain/ Loss Clubs	New Members	Charter Members	Reinstate Members	Transfer Members	Total Member Added	Total Members Dropped	Gain/ Loss Members
2009-2010	1	-1	0	210	35	46	3	294	-228	66
2010-2011	0	-3	-3	158	0	16	1	175	-263	-88
2011-2012	1	-3	-2	178	26	11	2	217	-218	-1
2012-2013	1	0	1	150	27	6	3	186	-219	-33
2013-2014	0	-2	-2	167	0	9	2	178	-221	-43
Average	1	-2	-1	173	18	18	2	210	-230	-20









MBR0065 Page 1 of 1 9/2/2014 12:30:56PM